





# Shop online at omega.com®

e-mail: info@omega.com For latest product manuals: omegamanual.info



OSAE-Series OS-AE11 Model Compact Fixed IR Sensor with Adjustable Emissivity, 6 Digit LCDand Analog Output

# **CE OMEGA**®

#### OMEGAnet® Online Service omega.com

Internet e-mail info@omega.com

# Servicing North America:

	Servicing North America.	,
U.S.A.: ISO 9001 Certified	Omega Engineering, Inc., One Omega Drive, P.O. Box 4047 Stamford, CT 06907-0047 USA	
	Toll Free: 1-800-826-6342	TEL: (203) 359-1660
	FAX: (203) 359-7700	e-mail: info@omega.com
Canada:	976 Bergar Laval (Quebec), H7L 5A1 Canada Toll-Free: 1-800-826-6342 FAX: (514) 856-6886	TEL: (514) 856-6928 e-mail: info@omega.ca
For imme	diate technical or application	n assistance:
U.S.A. and Canada:	Sales Service: 1-800-826-6342/1-800-TC Customer Service: 1-800-622-2378/1-80 Engineering Service: 1-800-872-9436/1-8	0-622-BEST®
Mexico/	En Español: 001 (203) 359-7803	FAX: 001 (203) 359-7807
Latin America:	info@omega.com.mx	e-mail: espanol@omega.com
	Servicing Europe:	
Benelux:	Managed by the United Kingdom Offic Toll-Free: 0800 099 3344 FAX: +31 20 643 46 43	ce TEL: +31 20 347 21 21 e-mail: sales@omegaeng.nl
Czech Republic:	Frystatska 184 733 01 Karviná, Czech Republic Toll-Free: 0800-1-66342 FAX: +420-59-6311114	TEL: +420-59-6311899 e-mail: info@omegashop.cz
France:	Managed by the United Kingdom Offic Toll-Free: 0800 466 342 FAX: +33 (0) 130 57 54 27	ce TEL: +33 (0) 161 37 29 00 e-mail: sales@omega.fr
Germany/Austria:	Daimlerstrasse 26 D-75392 Deckenpfronn, Germany Toll-Free: 0800 6397678 FAX: +49 (0) 7056 9398-29	TEL: +49 (0) 7056 9398-0 e-mail: info@omega.de
United Kingdom: ISO 9001 Certified	OMEGA Engineering Ltd. One Omega Drive, River Bend Techno Irlam, Manchester M44 5BD United Kir Toll-Free: 0800-488-488 FAX: +44 (0) 161 777-6622	logy Centre, Northbank ngdom TEL: +44 (0) 161 777-6611 e-mail: sales@omega.co.uk

It is the policy of OMEGA Engineering, Inc. to comply with all worldwide safety and EMC/EMI regulations that apply. OMEGA is constantly pursuing certification of its products to the European New Approach Directives. OMEGA will add the CE mark to every appropriate device upon certification.

The information contained in this document is believed to be correct, but OMEGA accepts no liability for anyerrors it contains, and reserves the right to alter specifications without notice.

WARNING: These products are not designed for use in, and should not be used for, human applications.

The OSAE-Series is a non-contact infrared temperature sensor. The electronics are protected by a rugged IP65/NEMA 4 aluminum alloy(A6061) housing. They calculate the surface temperature based on the emitted infrared energy of objects and convert the energy into temperature signal.

#### 1. Scope of Delivery

- OSAE-Series Sensor
- Mounting nut x 2
- · 3m connection cable standard
- User manual

#### 2. Maintenance

Keep the lens clean at all times. Any foreign matter on the lens would affect measurement accuracy. Blow off loose particles using clean compressed air. The lens surface can be cleaned with a soft, humid tissue moistened with water or a water-based glass cleaner. Never use cleaning compounds which contain solvents for the lens.

#### 3. Electrical Interference

Keep away from strong EMF. Avoid static electricity, arc welders, and induction heaters. Avoid abrupt changes of the ambient temperature. To avoid ground loops, make sure that only one point is earth grounded.

#### 4. Technical Data

**Measurement Specifications** 

Temperature Range	0°C~500°C
Optics Resolution Response Time	D:S = 20:1 (90% energy) 150ms (95%)
Spectral response	8∼14 µm
Accuracy*1	$\pm 1\%$ of reading or $\pm 1.5^{\circ}$ C, which is greater
Repeatability*1	$\pm 0.5\%$ of reading or $\pm 1^{o}C,$ which is greater
Emissivity	0.100~1.000

**Electrical Specifications** 

Power Supply	24 VDC ±20%, < 100 mA
Analog Output	4~20mA
Minimum Impedance Load	10 KΩ (V)
Maximum Loop Resistance	500 Ω (I)

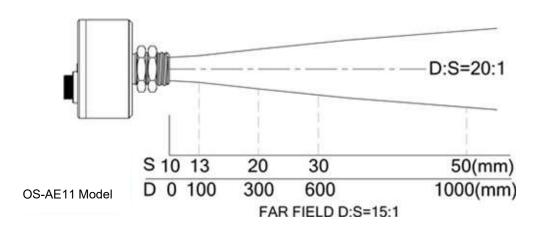
#### **General Specifications**

Environmental Rating	IP 65 (NEMA-4)
Ambient Temperature	0°C~70°C
Storage Temperature	-20°C~85°C
Relative Humidity	10% $\sim$ 95%, non-condensing
Cable Temperature	-20°C~80°C
Cable Length Weight	3 m (standard), 5m or 10m 200g

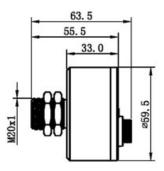
At 23°C ± 5°C emissivity = 0.95

#### 5. Optical Chart

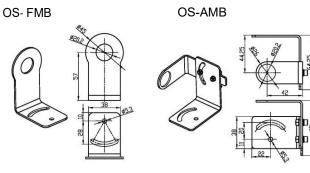
The optical diagrams indicate the target spot diameter at any given distance between the target object and the sensing head. The spot size will change in longer distance corresponding to the following drawing. In order to prevent measuring errors the object must be as least as big as the spot size.



6. Dimensions



#### 7. Accessories

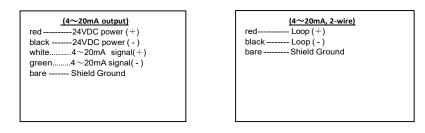


#### 8. Installation


Mechanical Installation

The OSAE-Series sensors come with a standard 3 m cable and 2 mounting nuts. You can mount the sensor in brackets or cutouts of your own design. For easy mounting and aligning the sensor to the measured object a fixed or adjustable mounting bracket is available.

Wiring



#### 9. Operation



Sensor Setup :

- 1. Pressing the up ( $\wedge$ ) key and down ( $\vee$ ) keys simultaneously to enter setup function.
- 2. Press the up ( $\Lambda$ ) key to select the functional parameter.
- 3. Press the down (∨) key, when a (−) symbol appears at the right side of the selected function confirming Setting Mode.
- 4. Press the down (V) or up ( $\Lambda$ ) key to setup the functional parameter.
- 5. No action for 7 seconds forces the unit to leave the Setting Mode and save the parameter.

Display	Mode	Adjustment Range
E 0.950	Emissivity	0.100 ~ 1.000
A 0.2	Signal output Average	0.0 ~ 600.0s
P 0.0	Signal output Peak hold ( inactive )	0.0 ~ 600.0s
V 0.0	Signal output Valley hold ( inactive )	0.0 ~ 600.0s
AP OFF	Advanced Peak hold (inactive)	ON / OFF
AP 0	Trigger Value for AP	depending on user
The sigr	al processing features (Peak, Valley and AP hold) can	not be used concurrently.
L 0	Lower Limit signal output [ 0V / 4mA ]	0 ~ 500°C
H 500	Upper Limit signal output [ 5V / 20mA ]	
Unit C	Temperature unit	°C / °F

# WARRANTY/DISCLAIMER

OMEGA ENGINEERING, INC. warrants this unit to be free of defects in materials and workmanship for a period of **13 months** from date of purchase. OMEGA's WARRANTY adds an additional one (1) month grace period to the normal **one (1) year product warranty** to cover handling and shipping time. This ensures that OMEGA's customers receive maximum coverage on each product.

If the unit malfunctions, it must be returned to the factory for evaluation. OMEGA's Customer Service Department will issue an Authorized Return (AR) number immediately upon phone or written request. Upon examination by OMEGA, if the unit is found to be defective, it will be repaired or replaced at no charge. OMEGA's WARRANTY does not apply to defects resulting from any action of the purchaser, including but not limited to mishandling, improper interfacing, operation outside of design limits, improper repair, or unauthorized modification. This WARRANTY is VOID if the unit shows evidence of having been tampered with or shows evidence of having been damaged as a result of excessive corrosion; or current, heat, moisture or vibration; improper specification; misapplication; misuse or other operating conditions outside of OMEGA's control. Components in which wear is not warranted, include but are notlimited to contact points, fuses, and triacs.

OMEGA is pleased to offer suggestions on the use of its various products. However, OMEGA neither assumes responsibility for any omissions or errors nor assumes liability for any damages that result from the use of its products in accordance with information provided by OMEGA, either verbal or written. OMEGA warrants only that the parts manufactured by the company will be as specified and free of defects. OMEGA MAKES NO OTHER WARRANTIES OR REPRESENTATIONS OF ANY KIND WHATSOEVER, EXPRESSED OR IMPLIED, EXCEPT THAT OF TITLE, AND ALL IMPLIED WARRANTIES INCLUDING ANY WARRANTY OF MERCHANTABILITY AND FITNESS FOR A PARTICULAR PURPOSE ARE HEREBY DISCLAIMED. LIMITATION OF

LIABILITY: The remedies of purchaser set forth herein are exclusive, and the total liability of OMEGA with respect to this order, whether based on contract, warranty, negligence, indemnification, strict liability or otherwise, shall not exceed the purchase price of the component upon which liability is based. In no event shall OMEGA be liable for consequential, incidental or special damages.

CONDITIONS: Equipment sold by OMEGA is not intended to be used, nor shall it be used: (1) as a "Basic Component" under 10 CFR 21 (NRC), used in or with any nuclear installation or activity; or (2) in medical applications or used on humans. Should any Product(s) be used in or with any nuclear installation or activity, medical application, used on humans, or misused in any way, OMEGA assumes no responsibility as set forth in our basic WARRANTY/DISCLAIMER language, and, additionally, purchaser will indemnify OMEGA and hold OMEGA harmless from any liability or damage whatsoever arising out of the use of theProduct(s) in such a manner.

# **RETURN REQUESTS/INQUIRIES**

Direct all warranty and repair requests/inquiries to the OMEGA Customer Service Department. BEFORE RETURNING ANY PRODUCT(S) TO OMEGA, PURCHASER MUST OBTAIN AN AUTHORIZED RETURN (AR) NUMBER FROM OMEGA'S CUSTOMER SERVICE DEPARTMENT (IN ORDER TO AVOID

PROCESSING DELAYS). The assigned AR number should then be marked on the outside of the return package and on any correspondence.

The purchaser is responsible for shipping charges, freight, insurance and proper packaging to prevent breakage in transit.

FOR **WARRANTY** RETURNS, please have the following information available BEFORE contacting OMEGA:

- 1. Purchase Order number under which the product was PURCHASED,
- 2. Model and serial number of the product under warranty, and
- 3. Repair instructions and/or specific problems relative to the product.

FOR **<u>NON-WARRANTY</u>** REPAIRS, consult OMEGA for current repair charges. Have the following information available BEFORE contacting OMEGA:

- 1. Purchase Order number to cover the COST of the repair,
- 2. Model and serial number of the product, and
- 3. Repair instructions and/or specific problems relative to the product.

OMEGA's policy is to make running changes, not model changes, whenever an improvement is possible. This affordsour customers the latest in technology and engineering.

OMEGA is a registered trademark of OMEGA ENGINEERING, INC.

© Copyright 2011 OMEGA ENGINEERING, INC. All rights reserved. This document may not be copied, photocopied, reproduced, translated, or reduced to any electronic medium or machine-readable form, in whole or in part, without the prior written consent of OMEGA ENGINEERING, INC.

# Where Do I Find Everything I Need for **Process Measurement and Control? OMEGA...Of Course!** Shop online at omega.com <sup>™</sup>

### **TEMPERATURE**

- Thermocouple, RTD & Thermistor Probes, Connectors, Panels & Assemblies
- Wire: Thermocouple, RTD & Thermistor Calibrators & Ice Point References 1
- Recorders, Controllers & Process Monitors
- Infrared Pyrometers

# PRESSURE, STRAIN AND FORCE

- Transducers & Strain Gages
- Load Cells & Pressure Gages
- Displacement Transducers
- Instrumentation & Accessories

# **FLOW/LEVEL**

- ☑ Rotameters, Gas Mass Flowmeters & Flow Computers
- Air Velocity Indicators
- Turbine/Paddlewheel Systems
- Totalizers & Batch Controllers

# pH/CONDUCTIVITY

- ☑ pH Electrodes, Testers & Accessories
- Benchtop/Laboratory Meters
- Controllers, Calibrators, Simulators & Pumps
- Industrial pH & Conductivity Equipment

# DATA ACQUISITION

- Data Acquisition & Engineering Software Communications-Based Acquisition Systems Plug-in Cards for Apple, IBM & Compatibles

- Data Logging Systems
- Recorders, Printers & Plotters

# HEATERS

- Heating Cable
- Cartridge & Strip Heaters
- Immersion & Band Heaters
- Flexible Heaters
- Laboratory Heaters

#### **ENVIRONMENTAL MONITORING** AND CONTROL

- Metering & Control Instrumentation
- Refractometers
- 🗹 Pumps & Tubing
- Air, Soil & Water Monitors
- 🗹 Industrial Water & Wastewater Treatment
- pH, Conductivity & Dissolved Oxygen Instruments 1