

FSW-130 Series **Brass Body Flow Switch**

M-5169/1112



INSTRUCTION



Shop online at: omega.com e-mail: info@omega.com For latest product manuals: omegamanual.info

Installation:

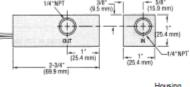
Units are calibrated in a vertical position, with lead wires up, but can be installed in any orientation. Install unit in piping system, using standard pipe fitting procedures. Hold inlet fitting with wrench at installation to prevent fitting torque accumulation. Be sure to keep thread sealing compound out of unit. Make sure that flow is in proper direction - marked "IN" and "OUT" on housing. See wiring diagrams for electrical connections.

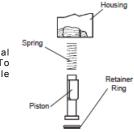
CAUTION: See "Switch Ratings" before connecting power.

NOTE: Flow settings for FSW-130 series switches are normally calibrated using water @ +70°F on increasing flow.

Maintenance:

Accumulation of foreign debris should periodically be removed from these switches. Occasional wipedown" cleaning when excessive contamination is present is all that is normally required. To clean: Remove unit from system and disassemble as shown below. Clean all parts, reassemble and reinstall unit. Note: 50 micron filtration is recommended.





Important Points:

Product must be maintained and installed in strict accordance with the National Electrical Code and Omega product catalog and instruction bulletin. Failure to observe this warning could result in serious injuries or damages.

An appropriate explosion-proof enclosure or intrinsically safe interface device must be used for hazardous area applications involving such things as (but not limited

to) ignitable mixtures, combustible dust and flammable materials. *** Warning: To prevent ignition of flammable or combustible atmospheres, disconnect power before servicing.

Pressure and temperature limitations shown on individual catalog pages and drawings for the specified flow switches must not be exceeded. These pressures and temperatures take into consideration possible system surge pressures/ temperatures and their frequencies.

Selection of materials for compatibility with the media is critical to the life and operation of OMEGA flow switches. Take care in the proper selection of materials of construction; particularly wetted materials.

Life expectancy of switch contacts varies with applications.

Ambient temperature changes do affect switch set points, since the specific gravity of a liquid can vary with temperature.

Flow switches have been designed to resist shock and vibration; however, shock and vibration should be minimized.

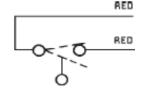
Liquid media containing particulate and/or debris should be filtered to ensure proper operation of OMEGA products.

Electrical entries and mounting points may require liquid/vapor sealing if located in an enclosed tank.

Flow switches must not be field repaired.

Physical damage sustained by the product may render it unserviceable.

Wiring Diagram



Switch Ratings Max. Resistive Load

VA	Volts	Amps AC	Amps DC
	0-30	.4	.3
20	120	.17	.13
	240	.08	.06

Specifications	FSW-130			
Wetted Materials Housing	Brass			
Piston	N/A			
Spring	316 SS			
Operating Pressure	1000 psig, Max			
Operating Temperature	-20°F to +200°F			
Set Point Accuracy	±15%			
Set Point Differential	20% Max.			
Switch	SPST, 20 VA, N.O.			
Inlet/Outlet Ports	1/4" NPT			
Electrical Termination	No. 18 AWG, 24" L., PVC Lead Wires			



		OMEGAnet [®] Online Service omega.com			nternet e-mail fo@omega.com				
Servicing North America:				Servicing Europe			ope:		
U.S.A.: ISO 9001 Certified	Stamford, CT 069 Toll-Free: 1-800-8	07-0047 26-6342	Dne Omega Drive, P.O. Box 4047 Tel: (203) 359-1660		lux:			om Office TEL: +31 20 347 21 21 e-mail: sales@omega.nl	
	FAX: (203) 359-77	00	e-mail: info@omega.com	Czech	Frystatska 184 733 01 Karviná, Czech Repu Toll-Free: 0800-1-66342 FAX: +420-59-6311114				
Canada:	976 Bergar Laval (Quebec), C Toll-Free: 1-800-8						ibiic:	c TEL: +420-59-6311899 e-mail: info@omegashop.cz	
	FAX: (514) 856-68		e-mail: info@omega.ca	France:		Managed by the United Kingdom Office			
For immediate technical or application assistance:						Toll-Free: 0800 466 342 FAX: +33 (0) 130 57 54 2		TEL: +33 (0) 161 37 29 00 e-mail: sales@omega.fr	
U.S.A. and Canada:	Sales Service: 1-800-826-6342/1-800-TC-OMEGA* Customer Service: 1-800-622-2378/1-800-622-BEST* Engineering Service: 1-800-872-9436/1-800-USA-WHEN*			Germ Austi		Daimlerstrasse 26, D-7 Toll-Free: 0 800 639767 FAX: +49 (0) 7056 9398-			
Mexico:	En Español: 001 (. info@omega.com		3 FAX: (001) 203-359-7807 e-mail:espanol@omega.com	Unite Kinge ISO 90 Certifie	dom:	OMEGA Engineering I One Omega Drive, Rive Irlam, Manchester M44 Toll-Free: 0800-488-488 FAX: +44 (0)161 777-66	er Bend ' 4 5BD Er 3	Technology Centre, Northbank ıgland TEL: +44 (0)161 777-6611 e-mail: sales@omega.co.uk	

It is the policy of OMEGA Engineering, Inc. to comply with all worldwide safety and EMC/EMI regulations that apply. OMEGA is constantly pursuing certification of its products to the European New Approach Directives. OMEGA will add the CE mark to every appropriate device upon certification. The information contained in this document is believed to be correct, but OMEGA accepts no liability for any errors it contains, and reserves the right to alter specifications without notice.

WARNING: These products are not designed for use in, and should not be used for, human applications.

WARRANTY/DISCLAIMER

OMEGA ENGINEERING, INC. warrants this unit to be free of defects in materials and workmanship for a period of **13 months** from date of purchase. OMEGA's WARRANTY adds an additional one (1) month grace period to the normal **one (1) year product warranty** to cover handling and shipping time. This ensures that OMEGA's customers receive maximum coverage on each product.

If the unit malfunctions, it must be returned to the factory for evaluation. OMEGA's Customer Service Department will issue an Authorized Return (AR) number immediately upon phone or written request. Upon examination by OMEGA, if the unit is found to be defective, it will be repaired or replaced at no charge. OMEGA's WARRANTY does not apply to defects resulting from any action of the purchaser, including but not limited to mishandling, improper interfacing, operation outside of design limits, improper repair, or unauthorized modification. This WARRANTY is VOID if the unit shows evidence of having been tampered with or shows evidence of having been damaged as a result of excessive corrosion; or current, heat, moisture or vibration; improper specification; include but are not limited to contact points, fuses, and triacs.

OMEGA is pleased to offer suggestions on the use of its various products. However, OMEGA neither assumes responsibility for any omissions or errors nor assumes liability for any damages that result from the use of its products in accordance with information provided by OMEGA, either verbal or written. OMEGA warrants only that the parts manufactured by the company will be as specified and free of defects. OMEGA MAKES NO OTHER WARRANTIES OR REPRESENTATIONS OF ANY KIND WHATSOEVER, EXPRESSED OR IMPLIED, EXCEPT THAT OF TITLE, AND ALL IMPLIED WARRANTIES INCLUDING ANY WARRANTY OF MERCHANTABILITY AND FITNESS FOR A PARTICULAR PURPOSE ARE HEREBY DISCLAIMED. LIMITATION OF LIABILITY: The remedies of purchaser set forth herein are exclusive, and the total liability of OMEGA with respect to this order, whether based on contract, warranty, negligence, indemnification, strict liability or otherwise, shall not exceed the purchase price of the component upon which liability is based. In no event shall OMEGA be liable for consequential, incidental or special damages.

CONDITIONS: Equipment sold by OMEGA is not intended to be used, nor shall it be used: (1) as a "Basic Component" under 10 CFR 21 (NRC), used in or with any nuclear installation or activity; or (2) in medical applications or used on humans. Should any Product(s) be used in or with any nuclear installation or activity, medical application, used on humans, or misused in any way, OMEGA assumes no responsibility as set forth in our basic WARRANTY/DISCLAIMER language, and, additionally, purchaser will indemnify OMEGA and hold OMEGA harmless from any liability or damage whatsoever arising out of the use of the Product(s) in such a manner.

RETURN REQUESTS / INQUIRIES

Direct all warranty and repair requests/inquiries to the OMEGA Customer Service Department. BEFORE RETURNING ANY PRODUCT(S) TO OMEGA, PURCHASER MUST OBTAIN AN AUTHORIZED RETURN (AR) NUMBER FROM OMEGA'S CUSTOMER SERVICE DEPARTMENT (IN ORDER TO AVOID PROCESSING DELAYS). The assigned AR number should then be marked on the outside of the return package and on any correspondence.

The purchaser is responsible for shipping charges, freight, insurance and proper packaging to prevent breakage in transit.

FOR **WARRANTY** RETURNS, please have the following information available BEFORE contacting OMEGA:

- Purchase Order number under which the product was PURCHASED.
- 2. Model and serial number of the product under warranty, and
- Repair instructions and/or specific problems relative to the product.

FOR **<u>NON-WARRANTY</u>** REPAIRS, consult OMEGA for current repair charges. Have the following information available BEFORE contacting OMEGA:

- Purchase Order number to cover the COST of the repair,
- 2. Model and serial number of the product, and
- Repair instructions and/or specific problems relative to the product.

OMEGA's policy is to make running changes, not model changes, whenever an improvement is possible. This affords our customers the latest in technology and engineering.

OMEGA is a registered trademark of OMEGA ENGINEERING, INC.

© Copyright 2009 OMEGA ENGINEERING, INC. All rights reserved. This document may not be copied, photocopied, reproduced, translated, or reduced to any electronic medium or machine-readable form, in whole or in part, without the prior written consent of OMEGA ENGINEERING, INC. 240326 Rev B