

Der's Guide



Shop online at omega.com™

e-mail: info@omega.com For latest product manuals: www.omegamanual.info

FPM-5800 Flow Indicator



omega.com info@omega.com

Servicing North America:

U.S.A. Headquarters:

Omega Engineering, Inc. Toll-Free: 1-800-826-6342 (USA & Canada only) Customer Service: 1-800-622-2378 (USA & Canada only) Engineering Service: 1-800-872-9436 (USA & Canada only) Tel: (203) 359-1660 e-mail: info@omega.com

For Other Locations Visit omega.com/worldwide

The information contained in this document is believed to be correct, but OMEGA accepts no liability for any errors it contains, and reserves the right to alter specifications without notice.

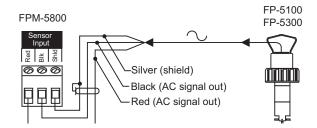
OMEGA FPM-5800 Flow Indicator Instructions



CAUTION!

Follow instructions carefully to avoid personal injury.

1. Compatible Sensor Wiring



Technical Notes:

- · Remove terminal block for easy wiring (Fig. 1).
- Maintain cable shield through cable splice.
- · Route sensor cable away from AC power lines.
- · Use 2-conductor shielded cable for sensor cable splices up to 60 m (200 ft)

2. Calibration

The FPM-5800 flow metering system utilizes the AC signal amplitude from the FP-5100 or FP-5300 sensor to drive the FPM-5800 meter.

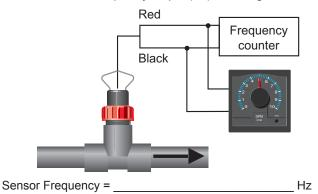
The front panel meter movement adjustment (SPAN) is easily accessed under the removable front window for simple calibration. A dial kit with six dial ranges, assorted flow unit/multiplier decals and dial installation instructions is included for your convenience.

Equipment Required

- Frequency counter
- OMEGA FP-5100 or FP-5300 Sensor installed in the process line
- Maximum (stable) flow rate induced in the process line
- Standard and phillips head screwdriver

Procedure

- 1. Induce the maximum (stable) flow rate in your process line.
- 2. Using the frequency counter, monitor and record the FP-5100 or FP-5300 sensor frequency output (Hz), see diagram below:



Technical note:


Sensor frequency MUST be greater than 45 Hz for full scale needle deflection.

3. Calculate the actual maximum flow rate in your process line as follows:

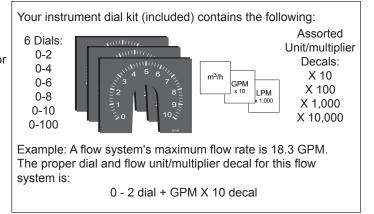
Maximum flow rate = Sensor frequency (step 2) X A-Factor (Section 6)

Maximum Flow rate =

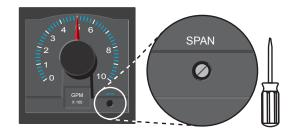
Sensor Per de 26 Fig. 1



 Install the appropriate dial face and flow unit/multiplier decal covering your flow system's maximum flow rate (step 3). Refer to dial installation instructions included with dial kit.



5. Disconnect frequency counter, then access and adjust the "SPAN" potentiometer to match the calculated maximum flow rate (step 3). After adjustment, calibration is complete.



Parts and Accessories 3.

There are no user-replaceable components in the FPM-5800. Unauthorized repair attempts may void warranty.



Optional surface mount bracket, FPM-5000-MB

Specifications 4.

General

Sensor compatibility: OMEGA FP-5100 & FP-5300 series only Min. full scale range: 7 fps

Enclosure:

- Rating: NEMA 4X/IP65 front
- Dimensions: 1/4 DIN, 96 x 96 x 88 mm (3.8 x 3.8 x 3.5 in.)

Approximately 450 g (16 oz.)

ABS plastic

- Case:
- · Weight:

Display:

•	Type:	Taut-band suspension meter movement,
		250° deflection (not suitable for prolonged
		exposure to vibration)
•	Accuracy:	±2% of full scale
•	Repeatability:	±1% of full scale

Dimensions Environmental

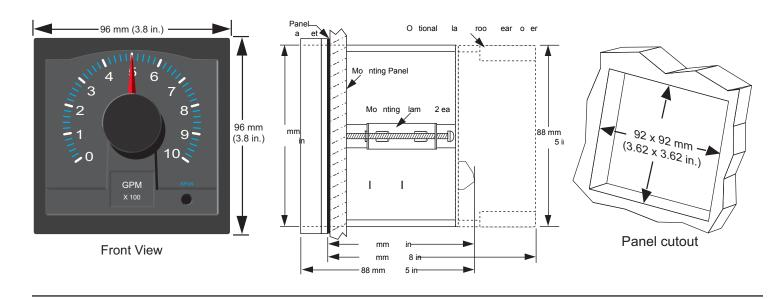
-10 to 65 °C (14 to 149 °F) Operating temp.: Storage temp.: -15 to 80 °C (5 to 176 °F) Relative humidity: 0 to 95%, non-condensing

Quality Standards

- · FM, CSA, CE, UL listed
- Manufactured under ISO 9001

Electrical

Power:	None
Noise immunity:	EN50082-2
Noise emissions:	EN55011
Safety:	EN61010-1



Maintenance 5.

- Front window: Never wipe the front window with materials such as wool or polyester which may induce a static charge. If a static charge develops on the window, the indication needle may appear erratic or non-functional. When this occurs, clean the front window with an anti-static cloth, or a soft cotton cloth and anti-static spray, or a mild liquid soap solution to remove the static charge.
- Case: Clean the instrument case and front panel with a soft cotton cloth dampened with a mild liquid soap solution.

6. OMEGA FP-5100 or FP-5300 Flow Sensor A-Factors

			A-FACTORS ·		
PIPE	OMEGA	1 Hz =			
SIZE	FITTING	U.S. GPM	LPM	m3/h	
SCH 80 PVC TEES FOR SCH 80 PVC PIPE					
1/2 IN.	FP-5305M	0.1250	0.4729	0.0284	
3/4 IN.	FP-5307M	0.2328	0.8812	0.0529	
1 IN.	FP-5310M	0.3435	1.3002	0.0780	
1-1/4 IN.	FP-5312M	0.7195	2.7233	0.1634	
1-1/2 IN.	FP-5315M	1.0242	3.8767	0.2326	
2 IN.	FP-5320M	1.8473	6.9920	0.4195	
2-1/2 IN.	FP-5325M	2.7481	10.4016	0.6241	
3 IN.	FP-5330M	4.4310	16.7714	1.0063	
4 IN.	FP-5340M	7.8681	29.7807	1.7868	
SCH 80 CPV	C TEES FOR S	CH 80 CPVC F	PIPE		
1/2 IN.	FP-5305CM	0.1250	0.4729	0.0284	
3/4 IN.	FP-5307CM	0.2328	0.8812	0.0529	
1 IN.	FP-5310CM	0.3435	1.3002	0.0780	
1-1/4 IN.	FP-5312CM	0.7195	2.7233	0.1634	
1-1/2 IN.	FP-5315CM	1.0242	3.8767	0.2326	
SCH 80 PVC	SADDLES FO	R SCH 80 PVC	PIPE		
2 IN.	FP-5320S	1.8473	6.9920	0.4195	
2-1/2 IN.	FP-5325S	2.7481	10.4016	0.6241	
3 IN.	FP-5330S	4.4310	16.7714	1.0063	
4 IN.	FP-5340S	7.8681	29.7807	1.7868	
6 IN.	FP-5360S	14.4152	54.5614	3.2737	
8 IN.	FP-5380S	25.3115	95.8039	5.7482	
SCH 80 PVC	SCH 80 PVC SADDLE ON SCH 40 PVC PIPE				
2 IN.	FP-5320S	2.1938	8.3035	0.4982	
2-1/2 IN.	FP-5325S	3.1789	12.0321	0.7219	
3 IN.	FP-5330S	4.7477	17.9702	1.0782	
4 IN.	FP-5340S	8.9177	33.7536	2.0252	
6 IN.	FP-5360S	16.0871	60.8897	3.6534	
8 IN.	FP-5380S	27.8714	105.4932	6.3296	
CARBON ST	EEL TEES ON	SCH 40 PIPE			
1/2 IN.	FP-5305CS	0.1621	0.6134	0.0368	
3/4 IN.	FP-5307CS	0.2829	1.0709	0.0643	
1 IN.	FP-5310CS	0.4251	1.6091	0.0965	
1-1/4 IN.	FP-5312CS	0.9892	3.7442	0.2246	
1-1/2 IN.	FP-5315CS	1.3230	5.0077	0.3005	
2 IN.	FP-5320CS	2.2416	8.4845	0.5091	
	STEEL TEES C				
1/2 IN.	FMG-5305	0.1671	0.6327	0.0380	
3/4 IN.	FMG-5307	0.2961	1.1209	0.0673	
1 IN.	FMG-5310	0.4719	1.7862	0.1072	
1-1/4 IN.	FMG-5312	0.9691	3.6682	0.2201	
1-/2 IN.	FMG-5315	1.4848	5.6199	0.3372	
2 IN.	FMG-5320	2.6906	10.1839	0.6110	
	D IRON TEES C				
1 IN.	FP-5310GI	0.5740	2.1724	0.1303	
1-1/4 IN.	FP-5312GI	0.9527	3.6060	0.2164	
1-1/2 IN.	FP-5315GI	1.2851	4.8642	0.2919	
2 IN.	FP-5320GI	2.0367	7.7089	0.4625	

			A-FACTORS			
PIPE	PIPE OMEGA		1 Hz =			
SIZE	FITTING	U.S. GPM	LPM	m3/h		
COPPER/BRONZE BRAZOLETS ON SCH 40 PIPE						
2-1/2 IN.	FP-5325BR	3.1915	12.0798	0.7248		
3 IN.	FP-5330BR	4.9302	18.6606	1.1196		
4 IN.	FP-5340BR	8.6207	32.6293	1.9578		
5 IN.	FP-5350BR	11.4068	43.1749	2.5905		
6 IN.	FP-5360BR	16.2602	61.5447	3.6927		
8 IN.	FP-5380BR	28.1690	106.6197	6.3972		
10 IN.	FP-5381BR	44.4444	168.2222	10.0933		
12 IN.	FP-5382BR	62.5000	236.5625	14.1938		
SCH 80 IRON	SADDLES ON S	SCH 80 PIPE				
2 IN.	FP-5320GIS	1.8541	7.0179	0.4211		
2 1/2 IN.	FP-5325GI	2.7003	10.2205	0.6132		
3 IN.	FP-5330GI	4.4709	16.9225	1.0154		
4 IN.	FP-5340GI	7.8329	29.6475	1.7789		
5 IN.	FP-5350GI	10.2389	38.7543	2.3253		
6 IN.	FP-5360GI	14.6699	55.5257	3.3315		
8 IN.	FP-5380GI	25.7511	97.4678	5.8481		
10 IN.	FP-5381GI	39.2157	148.4314	8.9059		
12 IN.	FP-5382GI	56.6038	214.2453	12.8547		
SCH 80 IRON	SADDLE ON SO	CH 40 PIPE				
2 IN.	FP-5320GIS	2.2371	8.4676	0.5081		
2-1/2 IN.	FP-5325GI	3.1915	12.0798	0.7248		
3 IN.	FP-5330GI	5.0042	18.9408	1.1364		
4 IN.	FP-5340GI	8.7591	33.1533	1.9892		
5 IN.	FP-5350GI	11.2570	42.6079	2.5565		
6 IN.	FP-5360GI	15.9574	60.3989	3.6239		
8 IN.	FP-5380GI	28.1690	106.6197	6.3972		
10 IN.	FP-5381GI	44.4444	168.2222	10.0933		
12 IN.	FP-5382GI	62.5000	236.5625	14.1938		

A-Factor Conversion Formulas:

- 1 U.S. gallon =
 - 0.83267 Imperial gallon 0.003785 cubic meters 0.000003069 Acre feet 8.3454 pounds of water

			A-FACTORS		
PIPE	PIPE OMEGA		1 Hz =		
SIZE	FITTING	U.S. GPM	LPM	m3/h	
BRONZE TEES	S ON SCH 40 PI	PE			
1 IN.	FP-5310BR	0.5740	2.1724	0.1303	
1-1/4 IN.	FP-5312BR	0.9527	3.6060	0.2164	
1-1/2 IN.	FP-5315BR	1.2851	4.8642	0.2919	
2 IN.	FP-5320BR	2.0367	7.7089	0.4625	
COPPER TEE	FITTINGS ON C	OPPER PIPE			
1/2 IN.SK K	FP-5305CU	0.1354	0.5124	0.0307	
1/2 IN. SK L	FF-5505C0	0.1448	0.5480	0.0329	
3/4 IN.SK K	FP-5307CU	0.2828	1.0704	0.0642	
3/4 IN. SK L	1000700	0.3140	1.1885	0.0713	
1 IN.SK K	FP-5310CU	0.4718	1.7857	0.1071	
1 IN. SK L	FF-0010CU	0.5007	1.8950	0.1137	
1-1/4 IN.SK K	FP-5312CU	0.6801	2.5743	0.1545	
1-1/4 IN. SK L	FF-5512C0	0.7022	2.6577	0.1595	
1-1/2 IN.SK K	FP-5315CU	1.0533	3.9869	0.2392	
1-1/2 IN. SK L	FF-001000	1.0878	4.1171	0.2470	
2 IN.SK K	FP-5320CU	2.0429	7.7325	0.4639	
2 IN. SK L	FF-5520C0	2.0975	7.9391	0.4763	
STAINLESS ST	TEEL WELDOLI	ETS ON SCH 4	0 PIPE		
2-1/2 IN.	FMG-5325	3.1915	12.0798	0.7248	
3 IN.	FMG-5330	4.9302	18.6606	1.1196	
4 IN.	FMG-5340	8.6207	32.6293	1.9578	
5 IN.	FMG-5350	11.4068	43.1749	2.5905	
6 IN.	FMG-5360	16.2602	61.5447	3.6927	
8 IN.	FMG-5380	28.1690	106.6197	6.3972	
10 IN.	FMG-5381	44.4444	168.2222	10.0933	
12 IN.	FMG-5382	62.5000	236.5625	14.1938	
CARBON STEE	EL WELDOLET	S ON SCH 40 F	PIPE		
2-1/2 IN.	FP-5325CS	3.1915	12.0798	0.7248	
3 IN.	FP-5330CS	4.9302	18.6606	1.1196	
4 IN.	FP-5340CS	8.6207	32.6293	1.9578	
5 IN.	FP-5350CS	11.4068	43.1749	2.5905	
6 IN.	FP-5360CS	16.2602	61.5447	3.6927	
8 IN.	FP-5380CS	28.1690	106.6197	6.3972	
10 IN.	FP-5381CS	44.4444	168.2222	10.0933	
12 IN.	FP-5382CS	62.5000	236.5625	14.1938	

A-Factor Conversion Formulas:

1 U.S. gallon = 0.83267 Imperial gallon 0.003785 cubic meters 0.000003069 Acre feet 8.3454 pounds of water

WARRANTY/DISCLAIMER

OMEGA ENGINEERING, INC. warrants this unit to be free of defects in materials and workmanship for a period of **13 months** from date of purchase. OMEGA's WARRANTY adds an additional one (1) month grace period to the normal **one (1) year product warranty** to cover handling and shipping time. This ensures that OMEGA's customers receive maximum coverage on each product.

If the unit malfunctions, it must be returned to the factory for evaluation. OMEGA's Customer Service Department will issue an Authorized Return (AR) number immediately upon phone or written request. Upon examination by OMEGA, if the unit is found to be defective, it will be repaired or replaced at no charge. OMEGA's WARRANTY does not apply to defects resulting from any action of the purchaser, including but not limited to mishandling, improper interfacing, operation outside of design limits, improper repair, or unauthorized modification. This WARRANTY is VOID if the unit shows evidence of having been tampered with or shows evidence of having been damaged as a result of excessive corrosion; or current, heat, moisture or vibration; improper specification; misapplication; misuse or other operating conditions outside of OMEGA's control. Components in which wear is not warranted, include but are not limited to contact points, fuses, and triacs.

OMEGA is pleased to offer suggestions on the use of its various products. However, OMEGA neither assumes responsibility for any omissions or errors nor assumes liability for any damages that result from the use of its products in accordance with information provided by OMEGA, either verbal or written. OMEGA warrants only that the parts manufactured by the company will be as specified and free of defects. OMEGA MAKES NO OTHER WARRANTIES OR REPRESENTATIONS OF ANY KIND WHATSOEVER, EXPRESSED OR IMPLIED, EXCEPT THAT OF TITLE, AND ALL IMPLIED WARRANTIES INCLUDING ANY WARRANTY OF MERCHANTABILITY AND FITNESS FOR A PARTICULAR PURPOSE ARE HEREBY DISCLAIMED. LIMITATION OF LIABILITY: The remedies of purchaser set forth herein are exclusive, and the total liability of OMEGA with respect to this order, whether based on contract, warranty, negligence, indemnification, strict liability or otherwise, shall not exceed the purchase price of the component upon which liability is based. In no event shall OMEGA be liable for consequential, incidental or special damages.

CONDITIONS: Equipment sold by OMEGA is not intended to be used, nor shall it be used: (1) as a "Basic Component" under 10 CFR 21 (NRC), used in or with any nuclear installation or activity; or (2) in medical applications or used on humans. Should any Product(s) be used in or with any nuclear installation or activity, medical application, used on humans, or misused in any way, OMEGA assumes no responsibility as set forth in our basic WARRANTY/DISCLAIMER language, and, additionally, purchaser will indemnify OMEGA and hold OMEGA harmless from any liability or damage whatsoever arising out of the use of the Product(s) in such a manner.

RETURN REQUESTS/INQUIRIES

Direct all warranty and repair requests/inquiries to the OMEGA Customer Service Department. BEFORE RETURNING ANY PRODUCT(S) TO OMEGA, PURCHASER MUST OBTAIN AN AUTHORIZED RETURN (AR) NUMBER FROM OMEGA'S CUSTOMER SERVICE DEPARTMENT (IN ORDER TO AVOID PROCESSING DELAYS). The assigned AR number should then be marked on the outside of the return package and on any correspondence.

The purchaser is responsible for shipping charges, freight, insurance and proper packaging to prevent breakage in transit.

FOR **WARRANTY** RETURNS, please have the following information available BEFORE contacting OMEGA:

- 1. Purchase Order number under which the product was PURCHASED,
- 2. Model and serial number of the product under warranty, and
- 3. Repair instructions and/or specific problems relative to the product.

FOR **NON-WARRANTY** REPAIRS, consult OMEGA for current repair charges. Have the following information available BEFORE contacting OMEGA:

- 1. Purchase Order number to cover the COST of the repair,
- 2. Model and serial number of the product, and
- 3. Repair instructions and/or specific problems relative to the product.

OMEGA's policy is to make running changes, not model changes, whenever an improvement is possible. This affords our customers the latest in technology and engineering.

OMEGA is a registered trademark of OMEGA ENGINEERING, INC.

© Copyright 2016 OMEGA ENGINEERING, INC. All rights reserved. This document may not be copied, photocopied, reproduced, translated, or reduced to any electronic medium or machine-readable form, in whole or in part, without the prior written consent of OMEGA ENGINEERING, INC.

Where Do I Find Everything I Need for Process Measurement and Control? OMEGA...Of Course!

Shop online at omega.com[™]

TEMPERATURE

- Thermocouple, RTD & Thermistor Probes, Connectors, Panels & Assemblies
- Wire: Thermocouple, RTD & Thermistor
- Calibrators & Ice Point References
- Recorders, Controllers & Process Monitors
- Infrared Pyrometers

PRESSURE, STRAIN AND FORCE

- Transducers & Strain Gages
- ☑ Load Cells & Pressure Gages
- Displacement Transducers
- Instrumentation & Accessories

FLOW/LEVEL

- Rotameters, Gas Mass Flowmeters & Flow Computers
- Air Velocity Indicators
- Turbine/Paddlewheel Systems
- Totalizers & Batch Controllers

pH/CONDUCTIVITY

- PH Electrodes, Testers & Accessories
- Benchtop/Laboratory Meters
- Controllers, Calibrators, Simulators & Pumps
- 🗹 Industrial pH & Conductivity Equipment

DATA ACQUISITION

- Communications-Based Acquisition Systems
- 🖬 Data Logging Systems
- Wireless Sensors, Transmitters, & Receivers
- Signal Conditioners
- Data Acquisition Software

HEATERS

- Heating Cable
- Cartridge & Strip Heaters
- Immersion & Band Heaters
- Flexible Heaters
- Laboratory Heaters

ENVIRONMENTAL MONITORING AND CONTROL

- Metering & Control Instrumentation
- Refractometers
- Pumps & Tubing
- Air, Soil & Water Monitors
- Industrial Water & Wastewater Treatment
- PH, Conductivity & Dissolved Oxygen Instruments